What My Dad Taught Me About the Stock Market (amended)


Bill Cheswick ches@cheswick.com

Executive summary

- Save money.
- Buy and hold quality growth stocks for a long time
- We beat the pros because we are patient
- My father made secretaries into millionaires

Richard R. Cheswick

- Lead navigator in B17s in WW II...DFC
- 55 years helping rich people invest
- at peak, \$1 billion under management



³ of about 75

Saving

- First ten percent goes into long-term saving
 - Not touchable
- Second ten percent goes into savings
 - Available for cars, etc.
- Then pay the rent
- Take full advantage of corporate matching grants: free money

Long term

- Compounding is a powerful tool. With savings and reasonable investments, you can build a nest egg
- Don't count on the government to get you through retirement
- My take: aim to have at least \$1 million (excluding real estate) by age 65.

The US stock market has been the most reliable source of growth over the decades

Yet it goes down about one year for each two years' growth

How his business worked

- Your money is in a brokerage account (e.g. Merrill Lynch, Schwab, etc.)
- He could trade in your account.
- Withdrawals required a signed letter each time.
- My sister is still doing this.

Some Basics

Rule of 72

- Divide 72 by compound interest rate to get doubling time in years
- E.g. 7% interest will double your money in ~10 years
- 3% real GNP growth doubles real GNP in 24 years

Most expensive stock?

Symbol	Name	Price
AAPL	Apple	115
BRKA	Berkshire Hathaway	205,380
LNKD	LinkedIn	211
MO	Altria	61
	AT&T	34
TSLA	Tesla Motors	215
XON	Exxon/Mobile	33

You get to know the symbols, and CEO names

- International Flavors and Fragrances (IFF)
 - "stinky"
- Johnson and Johnson (JNJ)
 - "Johnny"

II of about 80

Which stock is most expensive?

Symbol	Price
AAPL	115
BRKA	205,380
LNKD	211
MO	61
	34
TSLA	215
XOM	84

Most expensive?

Symbol	Price
BRKA*	205,380
TSLA	215
LNKD	211
AAPL	115
XOM	84
MO	61
T	34

- Answer: you can't tell insufficient data
- What do you get for the price?
- Corollary: stock splits don't mean much, maybe some management confidence.

What do we want from a company?

- Stock price appreciation—growth
- A piece of the action—dividends
 - Dividends are optional: we like a growing company to keep investing in itself.

Stock price

- Based on expected earnings and dividends
- Many other factors influence stocks in general
 - world economics
 - politics
 - war and signs of war

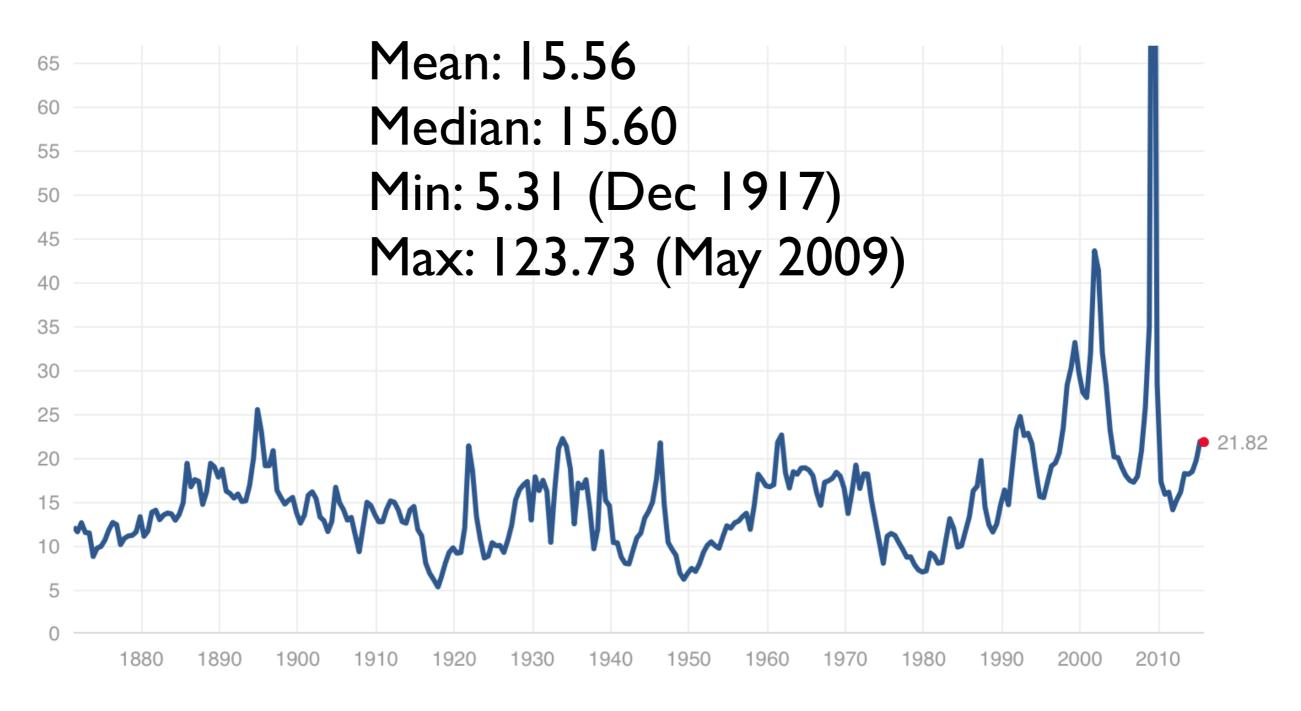
Price/earnings ratio

- A widely-accepted measure of a stock's value
 - \$100 stock, \$10 expected earnings per share next year, gives a leading PE of 10
- Historical average might be about 15—18
- Depends on the industry and outlook

Sample PE ratios

- Banks after S&L crisis: 6
- Apple in the bad days: 8
- Tobacco stocks: 6—9, but see MO
- Tech high-fliers 18—100 or more
- Companies losing money: NaN

S&P historical PE



Source: http://www.multpl.com

Most expensive?

Symbol	Price	Trailing PE
TSLA	215	N/A
LNKD	211	N/A
	34	35.43
MO	61	23.75
BRKA	205,380	18.80
XOM	85	17.8
AAPL*	115	13.33

Source: http://finance.yahoo.com

Most expensive?

Symbol	Price	Trailing	Div. %
TSLA	215	N/A	0
LNKD	211	N/A	0
BRKA	205,380	18.80	0
AAPL	115	13.33	2.08
MO	61	23.75	3.7
XOM	85	17.8	3.8
T	34	35.43	5.57

Source: http://finance.yahoo.com

How do we find promising companies?

"Most stocks are not worth owning"

The SRC Blue Book of 12-Year Charts®

NYSE, NASDAQ, ADRs & International Companies



The SRC Green Book of 35-Year Charts.



Trusted by Investors Since 1933

ChartScreen, by Securities Research

- <u>earnings</u> (not found in most charts)
- dividends
- (the last two are missing from ALL of the other charts)
 - counterexamples requested

SRC charts

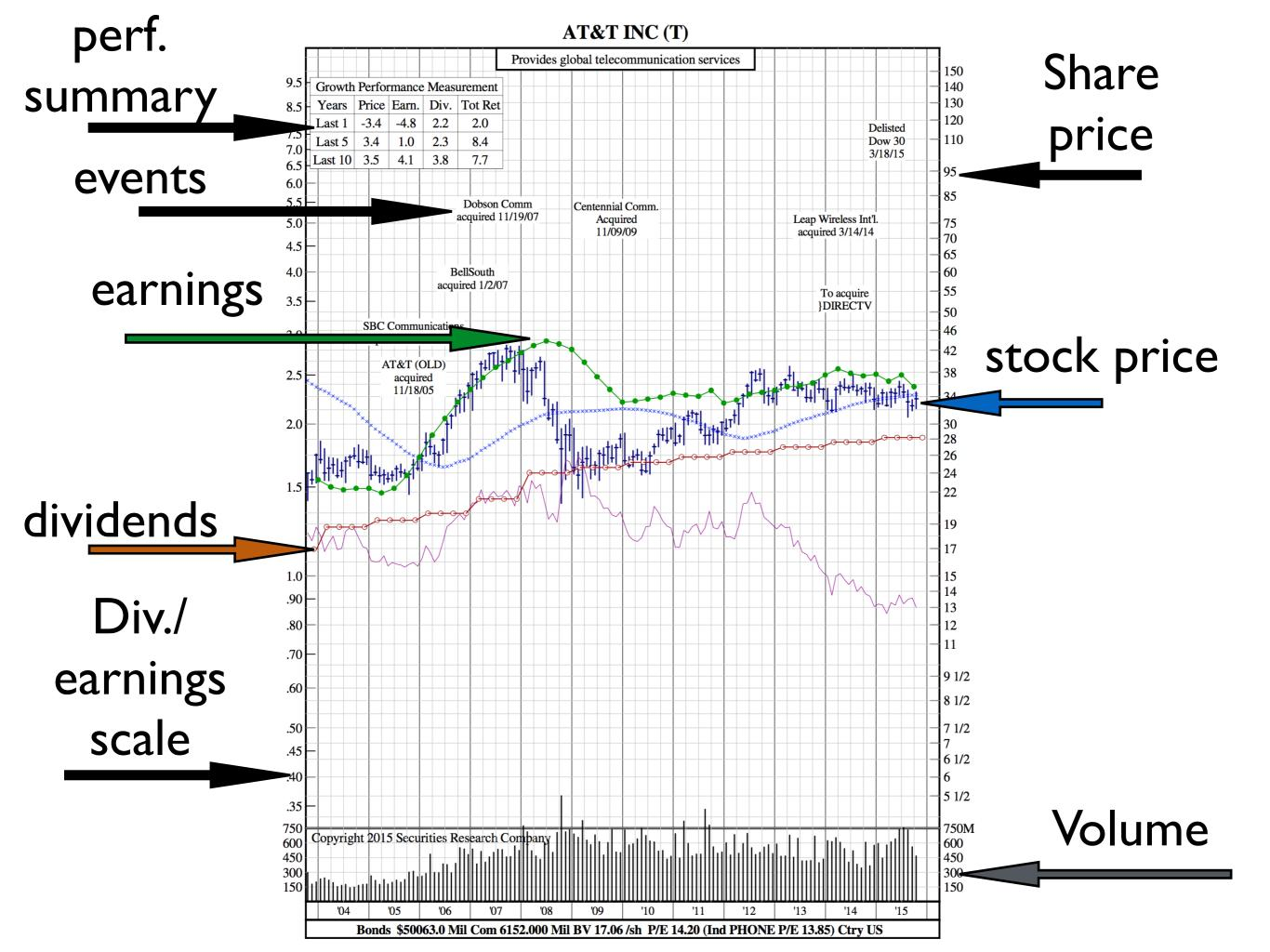
- Blue book: 12 year NYSE and Amex
 - Orange book: I2 year OTC, now combined with the Blue book
- Green book: 35 year NYSE
- First two come out quarterly, \$300/year each
- Libraries have these

SRC vis. notes

- They have been doing it since the 1930s!
- Semi-log, stock/earnings/dividends vs. time
- The longer time the better
- Price plotted at 15 price/earnings ratio
- Summary data on the rest of the chart

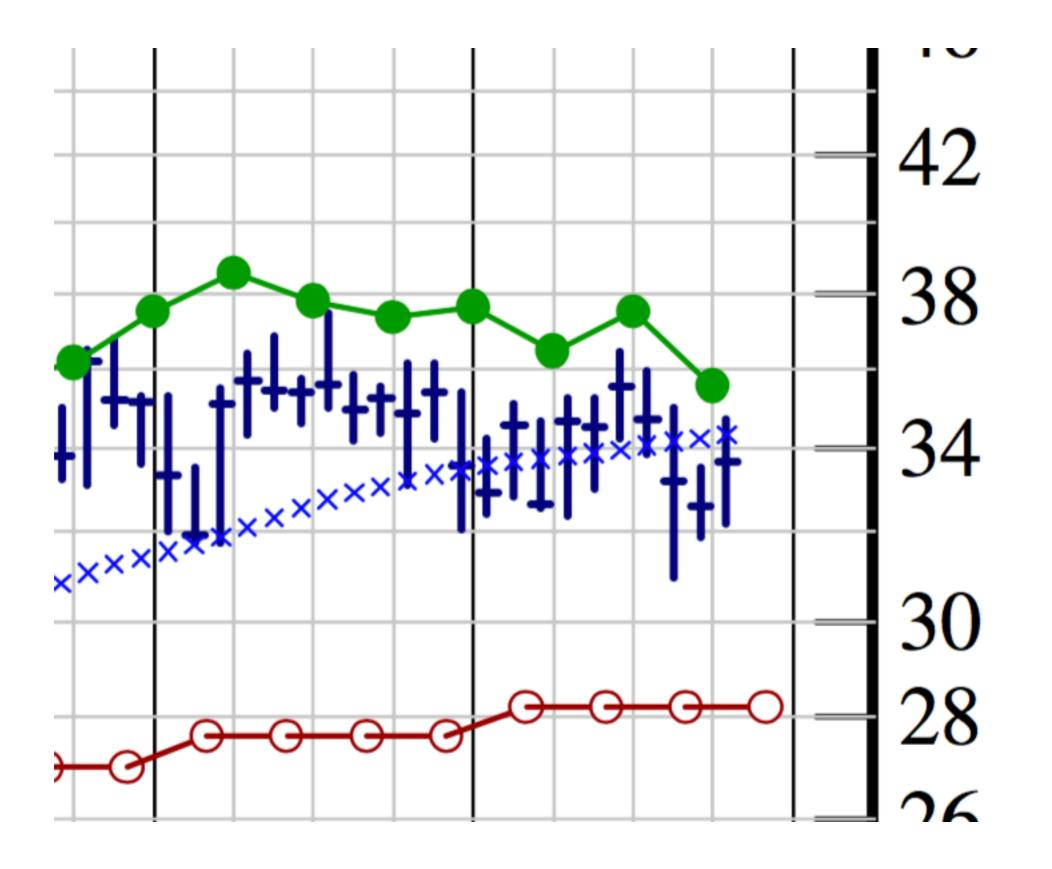
AT&T INC (T)





_				, ,		
						Provide
	Growth	Perfor	mance	Measu	urement	
ŀ					1	
	Last 1	-3.4	-4.8	2.2	2.0	
	Last 5	3.4	1.0	2.3	8.4	
	Last 10	3.5	4.1	3.8	7.7	

BellSouth acquired 1/2/07 **SBC** Communications prior to 11/18/05 AT&T (OLD) acquired 11/18/05



What to look for in the charts

- long term steady earnings growth
- earnings growth in recessions and maybe price strength in recessions

Stocks tend to grow in channels

- Through the top is bullish
- Through the bottom is bearish



- Balchem Corp (BCPC)
- Makes feed additives
- The vis is my own

Scanning the book(s)

- A six-year old can find promising growth stocks! "Look, Daddy, here's one!"
- Looking at the charts is not enough
 - But it is a great start, a source of ideas

Pick Growth Stocks

- Xerox in the 1960s
 - the "nifty fifty"
- Macdonalds 1970-2000
- Cisco 1985–2000
- Amazon?
- Railroads?

Invest in Companies You Understand

- Buffet: Coke, railroads, etc.
- Me: CSCO in the 1990s

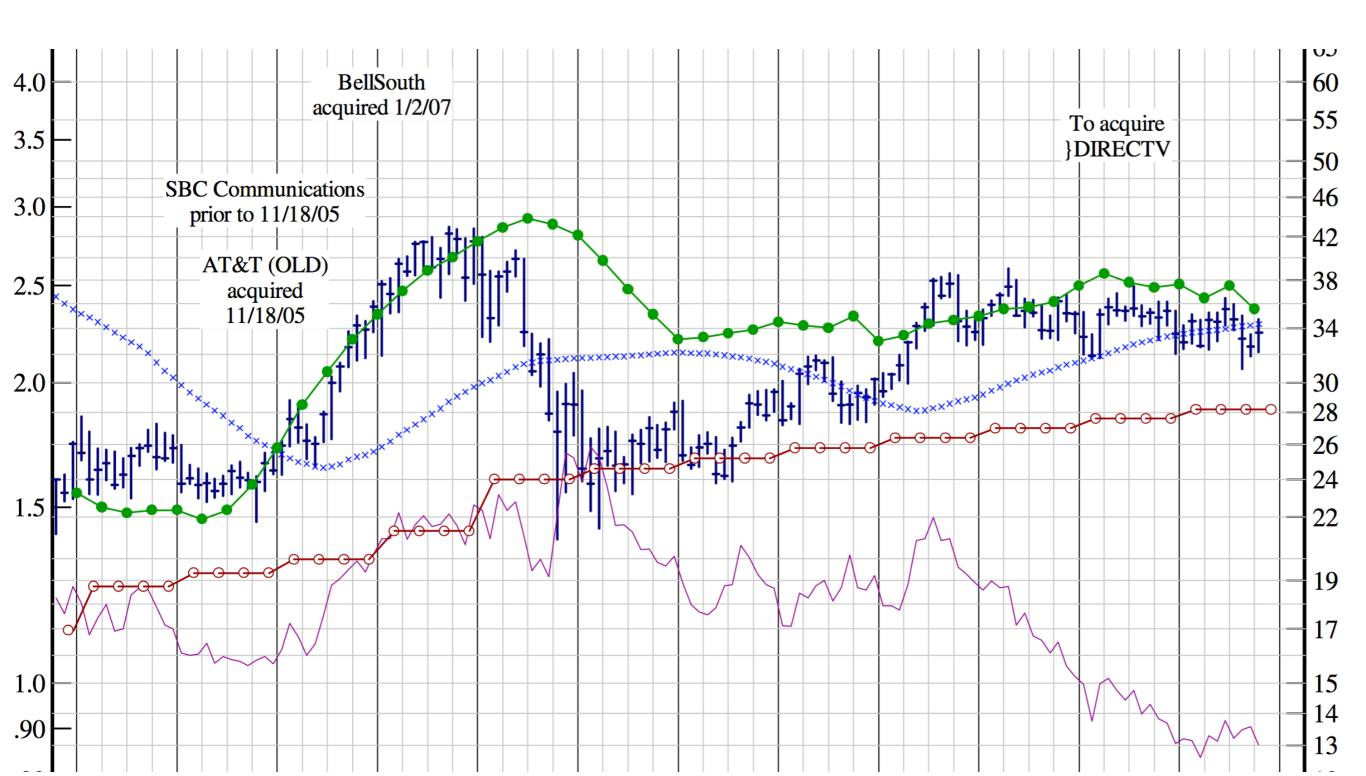
Don't Invest Overseas

- US has the freest, openist market in the world
- Pick great US companies that invest abroad

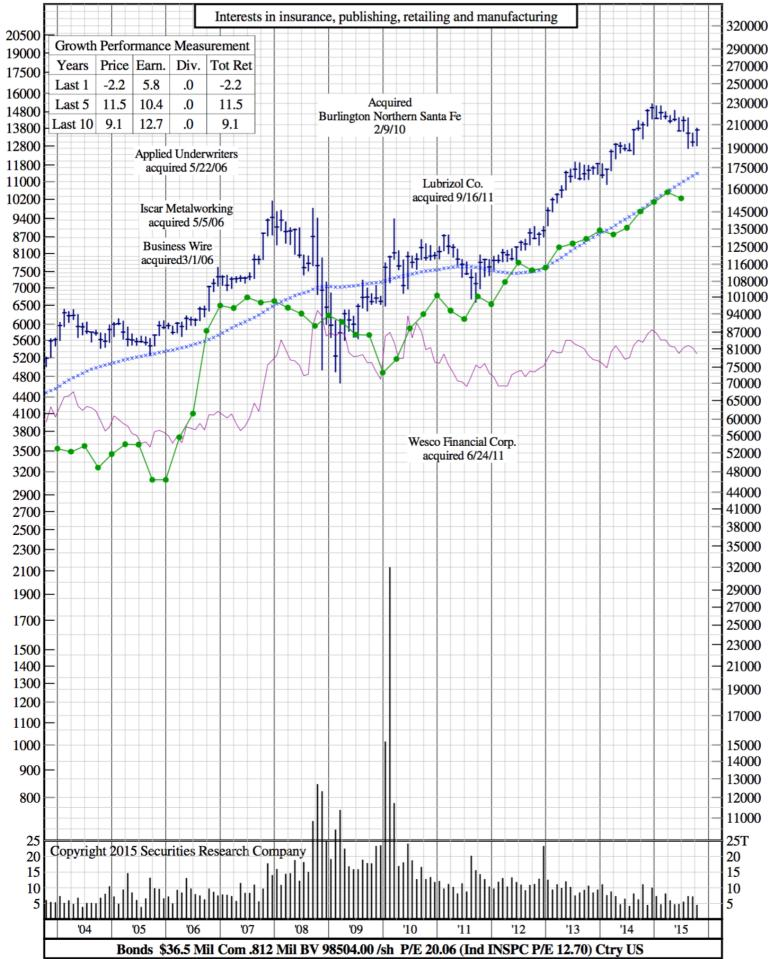
Don't vote with your proxy, vote with your feet



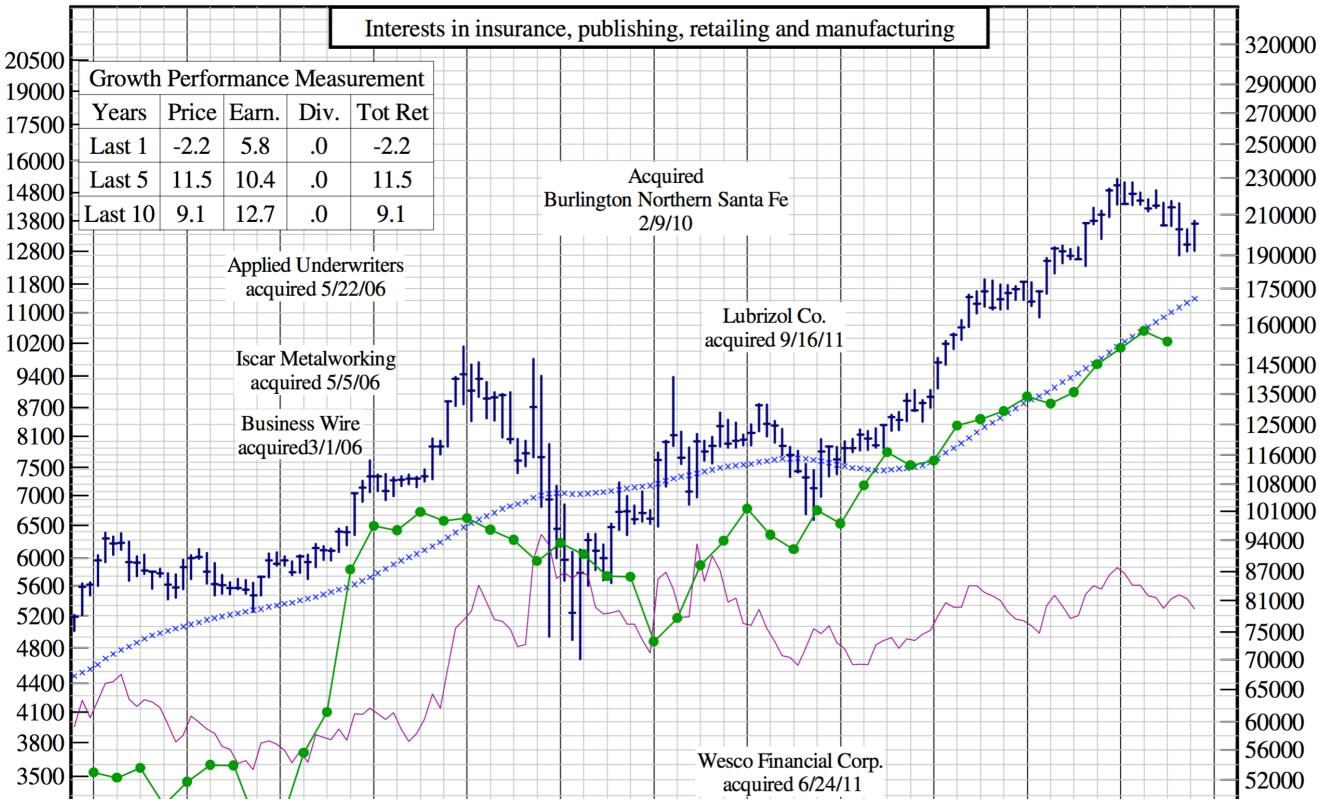
AT&T: a dividend stock







BERKSHIRE HATHAWAY INC DEL (BRKA)

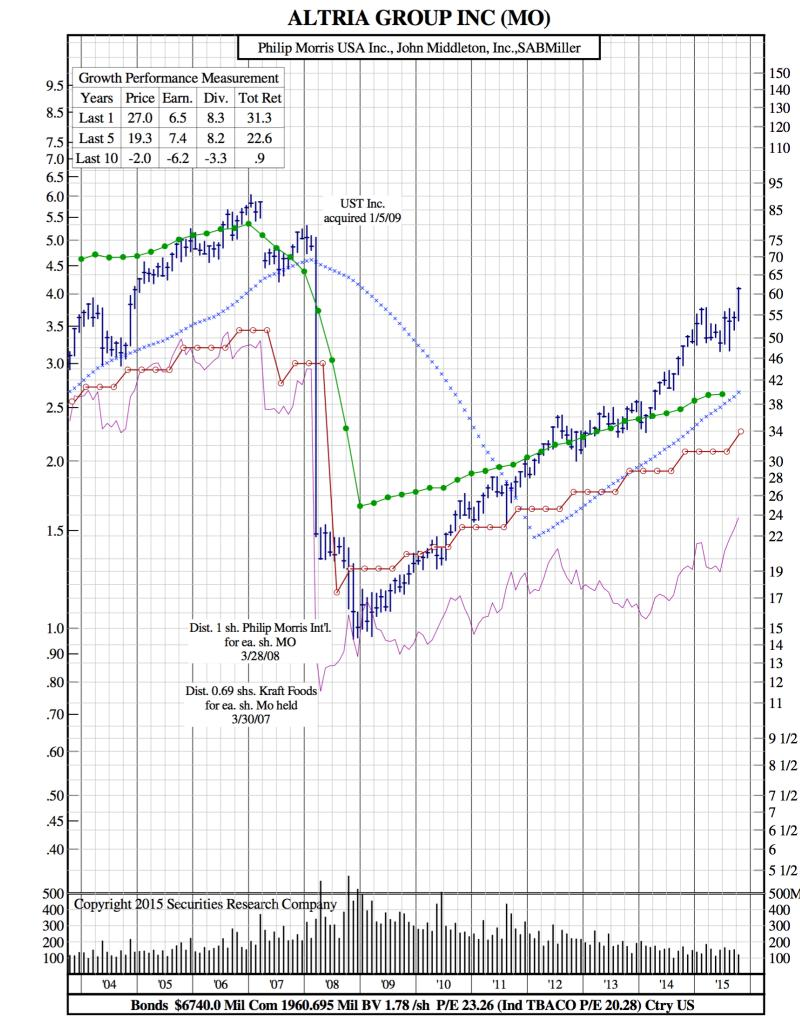


LINKEDIN CORP (LNKD)

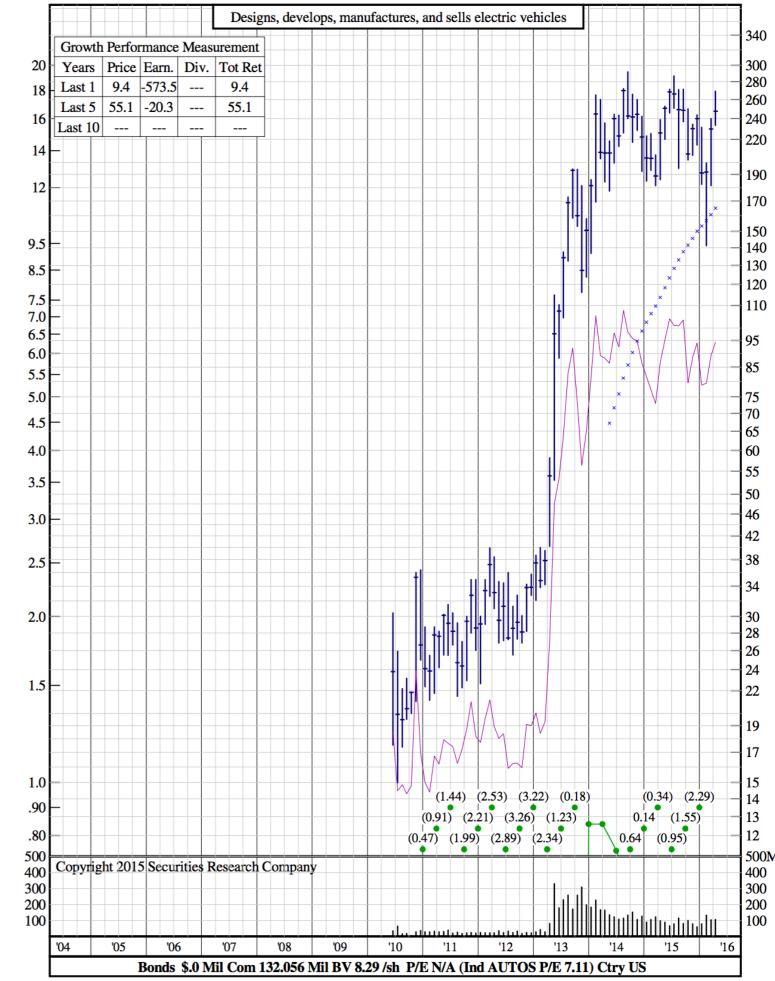


Altria, *a.k.a* Phillip Morris (MO)

"A leprosarium."



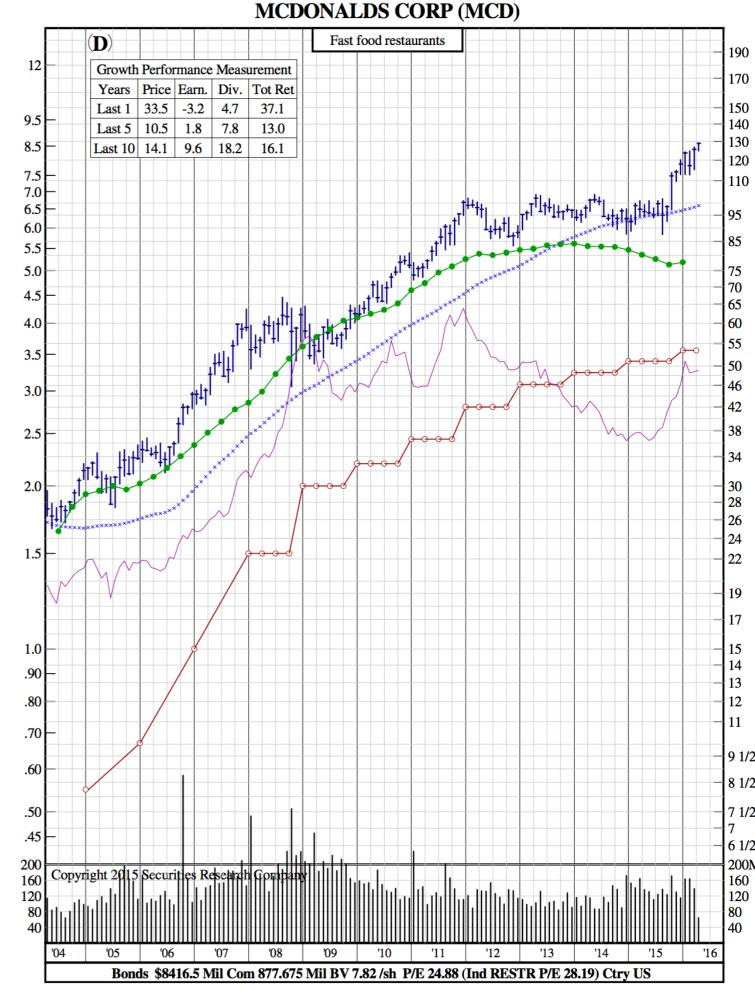
TESLA MOTORS INC (TSLA)



TSLA

Tesla: great car no earnings yet. (Ever?)

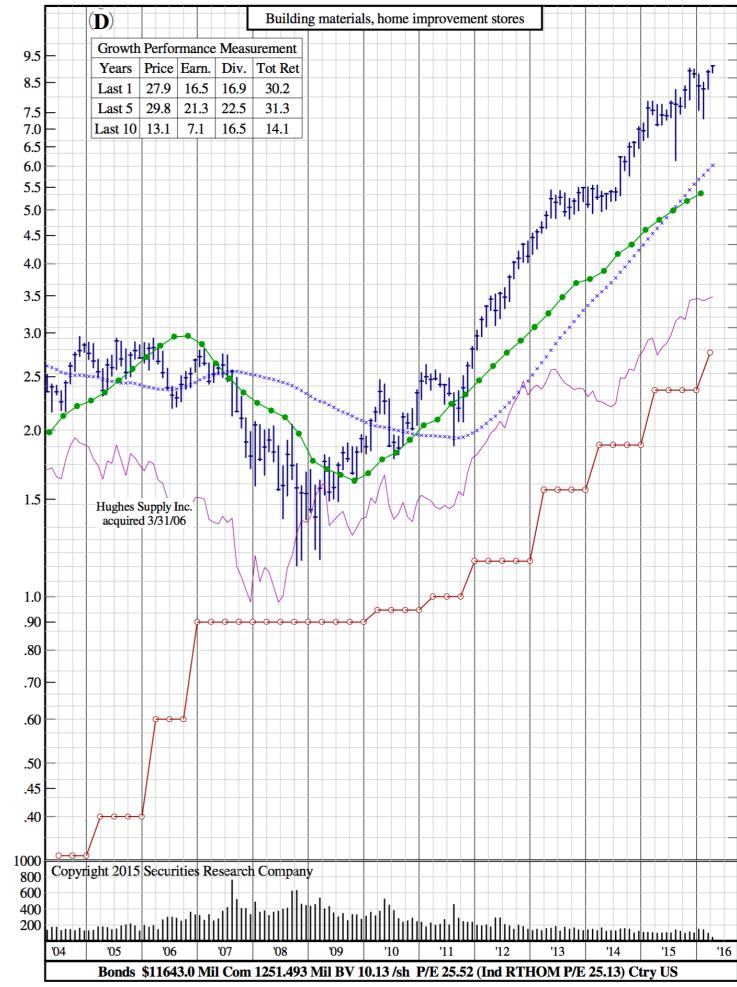
MacDonalds (MCD)



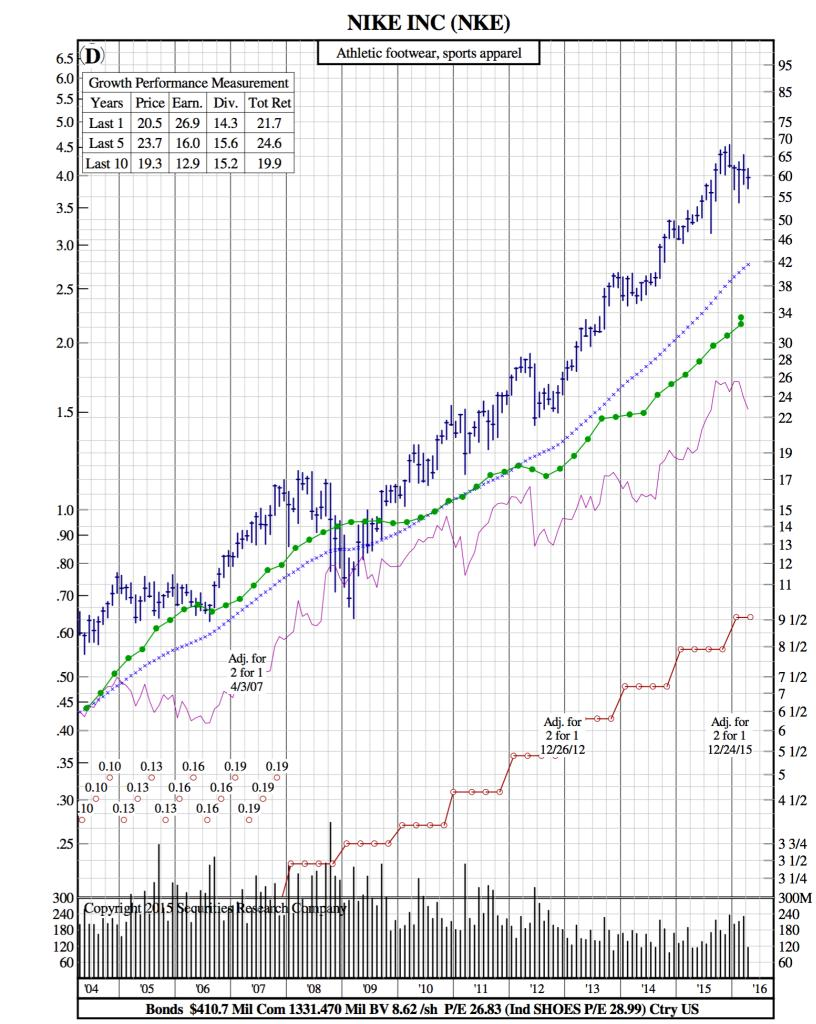


DIS

HOME DEPOT INC (HD)



HD



NKE



ORLY



AMBA

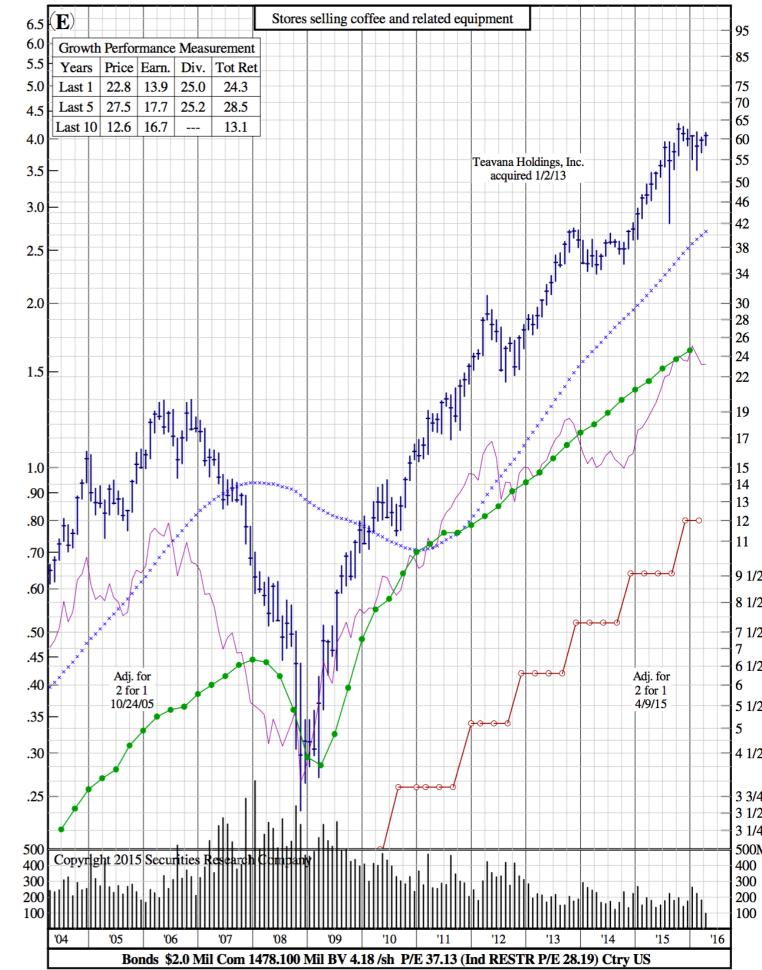
AAPL

- Highest market cap in the world
- Very cheap (!)
- Life beyond Steve?





STARBUCKS CORP (SBUX)



SBUX

Do Not Diversify

- Most stocks are not worth owning.
- "Too much of a good thing is wonderful!" Mae West
- Portfolio theory says to diversify
- There are only so many you can keep track

When do you sell?

- Eventually, growth stocks stop growing
- Polaroid, Penn Central, Zenith, Cisco all stopped
- Smart phones?

Market timing

- You won't be good at it
- Don't kill yourself over woulda/coulda/ shoulda
- I try to use Investor's Business Daily's (IBD) for some clue at buy points
- Income averaging is a better than average strategy: buy a constant amount each month.

When not invested in stocks

- T-bills
- General obligation state bonds

Summary for ches, Thursday, Apr 21, 09:53 up 22 days, 13:29, 0 users, 0.53, 0.27, 0.20

sym	p/s	chng	val	%	cst	c/s	shs
<u>aapl</u>	106					70 ³	
<u>hd</u>	135	[]				129	
orly	273	[]				271	
pcln	1352	[]				662	
<u>amba</u>	44 ²					36 ⁵	
<u>dis</u>	104	[]				98 ⁸	
<u>chd</u>	920					447	
<u>nke</u>	60 ¹	[]				6 1 ⁰	
bcpc	641					41 ⁰	
azo	778					786	
gild	101	334	76.4		69.2	91 ¹	<u>760</u>
cash							

GILD: 100.6	67 +0.56 (+0.58 ×	1				Bill 🔺
$\leftarrow \rightarrow$ C \Box finance	.yahoo.com/q?s=gild					☆ 🖸 ≡
Apps 🗋 Sum 🗋 Ks	um 🗋 HSH 🗋 FSF	💝 SummitMed	🚞 Schwab 🛛 🙀 W	UND 🔝 tesla 📈	Blitzortung.org – ligh	» 🔲 Other Bookmarks
		orts Finance		eather Answers	Flickr Mobile	More 🗸
YAHOO!				Search Finance	Search Web	👤 Sign In 🛛 🔽 Mail 🔅
Finance Home My Po	ortfolio My Quotes N	ews Market Da	ta Yahoo Origina	lls Business & Fin	ance Personal Fina	nce CNBC Contributors
Enter Symbol Look Up	p		Thu, Apr 21, 2016,	10:02AM EDT - US Marke	ts close in 5 hrs and 58 mins	Streaming Report an Issue
Dow 40.20% Nasdaq 40.	23% D Ame	ritrade	Find Out Mo	ore	E#TRADE	TRADE FOR \$7.95
More On GILD	Le Pump your po		Scottrade		eize Opportunity	
QUOTES	your pe		Cootinuuo		2	@Fidelity
Summary	Cilcod Saianasa I					
Order Book	Gilead Sciences					f Like 258
Options	100.67 +0).56(0.56%)	10:02AM EDT - Nasd	ag Real Time Price		
Historical Prices		. ,		·		
CHARTS Interactive	Prev Close:	100.11	Day's Range:	99.90 - 100.92	Gilead Sciences, Inc	
NEWS & INFO	Open:	99.91	52wk Range:	81.89 - 123.37	GILD	Apr 21, 10:02am EDT 101.0
Headlines	Bid:	100.62 x 500	Volume:	959,695	LÅ.	-100.8
Press Releases	Ask:	100.63 x 100	Avg Vol (3m):	12,371,400	r v	-100.6
Company Events Message Boards	1y Target Est:	114.10	Market Cap:	136.37B		-100.4
Market Pulse	Beta:	1.25203	P/E (ttm):	8.45	© Yahoo!	-100.2
COMPANY	Next Earnings Date:	28-Apr-16 🖮	EPS (ttm):	11.91	10am 12pm	2pm 4pm Previous Close
Profile		• =	Div & Yield:	1.72 (1.73%)	1d 5d 1m 3m	
Key Statistics SEC Filings			bit a field.			on iy zy sy nax
-	Quotes delayed, except w	here indicated otherwis	se. Currency in USD.			
Competitors Industry						AdChoices 🕟
Components	Headlines					
ANALYST COVERAGE	 Is Gilead Headed I 	Even Higher? at The	Street (Thu 7:17AM EDT)		Invest in you	rself.
Analyst Opinion		•	uyout Rumors Resu			
Analyst Estimates	Merger Deal Zacks		ayout rumora reau			
OWNERSHIP	Ū.		Biotech Yahoo Finance	e Contributors (Wed, Apr		
Major Holders	20)				Become a	
major rioluers	 5 Great Dividend 0 	Frowers to Buy Bef	ore Farnings at Forbe	Ned Apr 20)	Schwab cli	ent

5 Great Dividend Growers to Buy Before Earnings at Forbes (Wed, Apr 20)

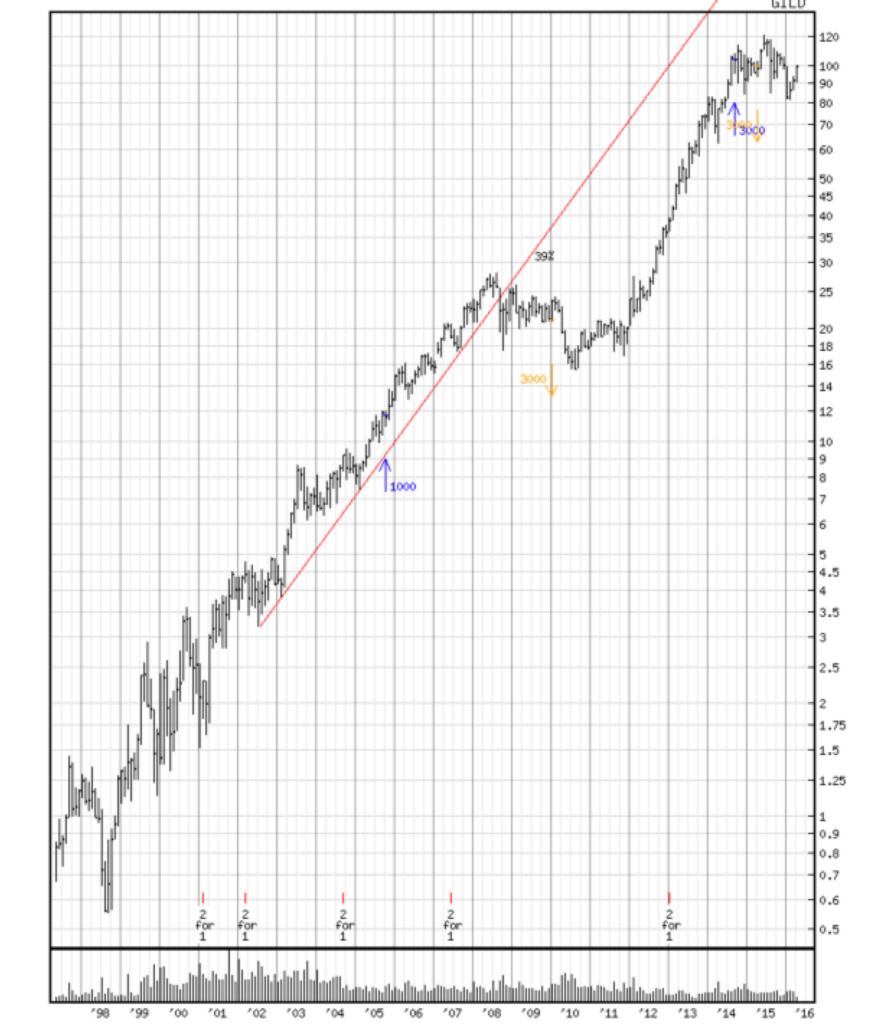
Incider Transactions

.

Schwab client.

Summary for ches, Thursday, Apr 21, 09:53 up 22 days, 13:29, 0 users, 0.53, 0.27, 0.20

sym	p/s	chng	val	%	cst	c/s	shs
<u>aapl</u>	106					70 ³	
<u>hd</u>	135	[]				129	
orly	273	[]				271	
pcln	1352	[]				662	
<u>amba</u>	44 ²					36 ⁵	
<u>dis</u>	104	[]				98 ⁸	
<u>chd</u>	920					447	
<u>nke</u>	60 ¹	[]				6 1 ⁰	
bcpc	641					41 ⁰	
azo	778					786	
gild	101	334	76.4		69.2	91 ¹	<u>760</u>
cash							





Variations

- Margin
- Options
- ETFs
- Mutual funds
- Bonds
- Corporate investment options

Margin

- You borrow money from your broker to invest in more stock
- Your holdings are your collateral
- If you borrow too much, or the value of your holdings goes down, you could get a margin call
- Tends to be a very good deal in a bull market with low interest rates

"If you need to borrow money, you probably shouldn't. If you don't need to, you probably should."

Options

- Calls and puts: can make big money on a move, you lose your investment if the move doesn't happen.
- Straddles: moves in either direction
- Sometimes used for portfolio insurance

Others

- ETFs: S&P, gold, many others
 - Very low management charges.
- Mutual funds: someone else picks the stocks, often in a particular category. Watch for high fees, and end-of-the-year tax selling.
- Bonds: T bills and general-obligation state bonds only.
- Corporate investment options: limited and very conservative, but corporate sweeteners should be used

If you don't want to be a stock-picker

- Buy and hold the SP500
 - You will beat most stock pickers
 - Fees are very low

Investors Who Get it Right

- Warren Buffet
- Peter Lynch (old Fidelity Magellan)
- Larry Kudlow
- Motley Fool
- Beware of AWNIDS

Most talking heads on TV are wrong

- AWNIDS Always Wrong, Never in Doubt
- Three years of explosive growth followed Greenspan's "irrational exuberance" remark.

Some companies on my watch list

- Alphabet (GOOGL)
- Ambarella (AMBA)
- Amazon (AMZN)
- Amphenol (APH)
- Autozone (AZO)
- Balchem (BCPC)
- Cerner (CERN)

- Canadian National Railways (CNI)
- Church and Dwight (CHD)
- Cognizant Tech (CTSH)
- Disney (DIS)
- Express Scripts (ESRX)
- Giliad Sciences (GILD)

More watchlist

• Humana (HUM)

• Stericycle (SRCL)

- Merck (MRK)
- Netflix (NFLX)
- O'reilly Auto (ORLY)
- Priceline (PCLN)
- Proctor and Gamble (PG)

Advice on withdrawing money

- Tradition rule (and my father's) is limit annual withdrawals to 4%/
 - 3% is current suggestion, and I think my Dad would agree
- It is okay to take money out for payment of taxes on stock holdings

Retirement use of accounts

- Didn't say much, other than the 4% rule
- Peter Lynch's quants suggest that you do better staying in stocks and invading principle than shifting to bonds, etc., as usually advised
- This is what I am doing.

Improving the SRC charts

- Online access is clumsy
- Show channels (this is a common feature)
- Show my trades
- Show analysts' predictions

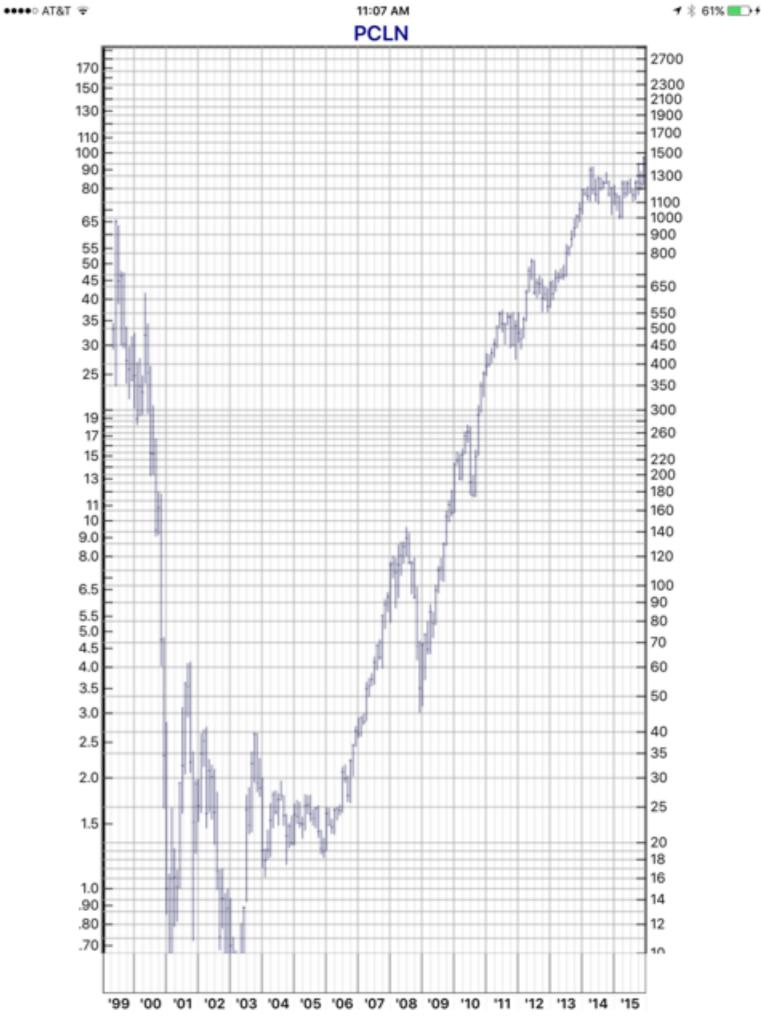
One of my "retirement" projects

 I welcome inquiries from would-be CEOs, partners, etc.

SRC charts redux

- Nobody has online stock charts that are good enough!
- An app that brings these great visualization ideas to the masses at a reasonable cost.
- I have done much of the work on a prototype
- Great business idea:
 - got a CEO, CFO, and lawyer handy?
 77 of about 80

Screen-shot of my prototype



Some condensed wisdom

- "We don't try to dodge the raindrops."
 - Let the bad times roll
- "You can't kiss all the girls."
 - (You will miss opportunities.)

- "Most stocks are not worth owning"
- Growth companies tend to make good employers

What My Dad Taught Me About the Stock Market (amended)

Bill Cheswick ches@cheswick.com

⁸⁰ of about 80